

SOUTH DAKOTA'S TECHNICAL INSTITUTES







Technical Institutes' 2011-2015 Day 10 Enrollment Report, by Career Cluster

Career Clusters	11-12	12-13	13-14	14-15	15-16
Agriculture, Food & Natural Resources	436	492	578	658	692
Architecture & Construction	586	529	550	526	520
Arts, Audio/Video Technology & Communications	138	91	87	84	72
Business Management & Administration	866	934	947	843	705
Finance	49	50	56	34	57
Health Science	1,435	1,435	1,452	1,324	1,284
Hospitality & Tourism	48	41	59	2 9	25
Human Services	302	296	311	341	305
Information Technology	587	543	524	425	373
Law, Public Safety, Corrections & Security	231	215	223	217	209
Manufacturing	236	296	354	381	443
Marketing	167	216	209	212	191
Science, Technology, Engineering & Mathematics (STEM)	197	202	182	159	172
Transportation, Distribution & Logistics	557	568	584	537	534
Dual Credit Program	**	**	**	260	512
Program Prep***	238	342	347	275	229
Totals	6,073	6,250	6,463	6,305	6,323

^{**}No data available/New course offering or separated

^{***}Program Prep includes dual credit courses outside the reduced-rate program and other students preparing for programs.





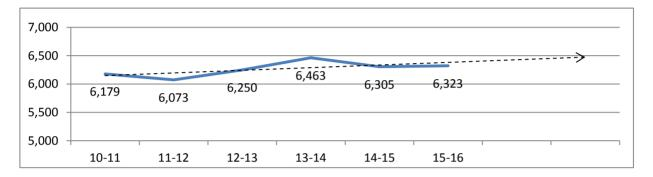




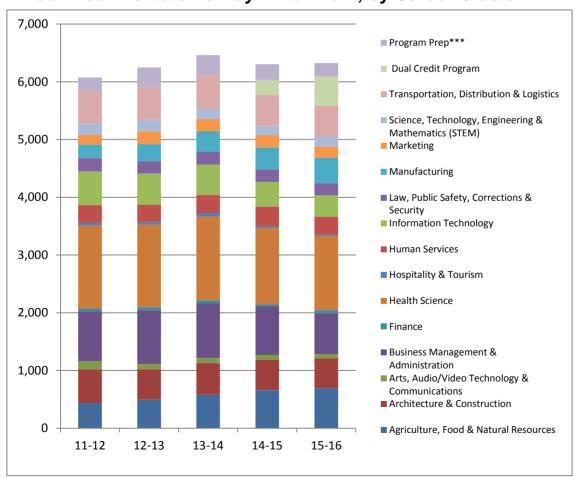


Technical Institutes' 2010-2015 Day 10 Enrollment Report - Page 2

10-11 11-12 12-13 13-14 14-15 15-16 Total Enrollment 6,179 6,073 6,250 6,463 6,305 6,323



Technical Institute 10-Day Enrollment, by Career Cluster





1201 Arrow Ave Watertown, South Dakota 57201 1-605-882-5284 http://www.lakeareatech.edu

Lake Area Technical Institute 2011-2015 Day 10 Enrollment Report, by Career Cluster

Career Clusters	Programs	Program Options	11-12	12-13	13-14	14-15	15-16
Agriculture, Food & Natural Resources	Agriculture (AAS)		178	204	254	306	338
Agriculture, Food & Natural Resources	Environmental Tech (AAS/I	Diploma)	25	14	14	15	13
Architecture & Construction	Building Trades Technology	y (AAS)	42	36	34	28	28
Architecture & Construction	Heavy Equipment Operation	ns (AAS/Diploma)	**	**	12	21	22
Finance	Financial Services (AAS)		49	50	56	34	57
Health Science	Dental Assisting (AAS/Diplo	oma)	47	46	58	57	52
Health Science	Medical Assisting (AAS/Dip	loma)	36	35	26	25	29
Health Science	Medical Lab Tech (AAS)		43	45	37	42	34
Health Science	Occupational Therapy Assis	stant (AAS)	42	45	49	42	48
Health Science	Physical Therapy Assistant	(AAS)	54	48	51	55	50
Health Science	Practical Nursing (Diploma)	92	87	97	96	108
Human Services	Cosmetology (Diploma)		63	59	59	65	60
Human Services	Human Services Tech (AAS,	/Diploma)	140	158	161	169	146
Information Technology	Computer Information Syst	tems (AAS)	45	49	51	39	44
Law, Public Safety, Corrections & Security	Law Enforcement (AAS) *N	EW PROGRAM	**	**	**	23	32
Law, Public Safety, Corrections & Security	Med Fire Rescue (AAS)		32	29	25	24	22
Manufacturing	Electronics Systems Tech (A	AAS)	12	14	13	12	23
Manufacturing	Energy Operations (AAS)		12	10	10	11	28
Manufacturing	Energy Technology (AAS)		50	24	29	26	21
Manufacturing	Precision Machining (AAS/	'Diploma)	23	25	29	38	43
Manufacturing	Robotics (AAS)		17	21	26	32	43
Manufacturing	Welding Technology (AAS/	Diploma)	47	54	44	45	59
Marketing	Business Associate/Entrepo	reneurship (AAS/Diploma)	105	129	121	111	112
Transportation, Distribution & Logistics	Automotive (AAS)		62	58	71	68	60
Transportation, Distribution & Logistics	Aviation Maintenance (AAS	S/Diploma)	19	25	28	28	30
Transportation, Distribution & Logistics	Custom Paint & Fabrication	Technology (AAS)	18	32	35	36	31
Transportation, Distribution & Logistics	Diesel Technology (AAS)		133	137	138	137	144
Transportation, Distribution & Logistics	High Performance Engine N	Machining	**	**	5	16	14
	Dual Credit Program		**	**	**	72	117
	Program Prep***		56	46	44	44	38
	TOTALS		1448	1489	1586	1726	1846
Transportation, Distribution & Logistics Transportation, Distribution & Logistics Transportation, Distribution & Logistics	Aviation Maintenance (AAS Custom Paint & Fabrication Diesel Technology (AAS) High Performance Engine N Dual Credit Program Program Prep***	Technology (AAS)	19 18 133 ** ** 56	25 32 137 ** ** 46	28 35 138 5 **	28 36 137 16 72 44	30 31 144 14 117 38

^{**}No data available/New course offering or separated

^{***}Program Prep includes dual credit courses outside the reduced-rate program and other students preparing for programs.



1800 Spruce Street Mitchell, South Dakota 57301 1-605-995-3023 http://mitchelltech.edu

Mitchell Technical Institute 2011-2015 Enrollment Report by Career Cluster

Clusters	Program	Program Option	CIP's	11-12	12-13	13-14	14-15	15-16
Agriculture, Food & Natural Resources	Agriculture Technology (AAS)		01.0301	53	70	93	86	85
Agriculture, Food & Natural Resources	Farm Business Management (Certificate)		01.0104	90	119	127	145	161
Agriculture, Food & Natural Resources	Farm Power Technology (AAS)		01.0205	**	12	31	44	54
Architecture & Construction	Architectural Design & Building Construction (AAS)		46.0415	41	25	37	33	31
Architecture & Construction	Electrical Construction & Maintenance (AAS/Diploma)		46.0302	86	85	81	86	84
Architecture & Construction	Heating & Cooling Technologies (AAS/Diploma)		47.0201	31	19	19	26	11
Architecture & Construction	Industrial Maintenance Technology (Diploma)		46.0401	7	6	8	8	7
Architecture & Construction	Power Line Construction & Maintenance (AAS/Diploma)		46.0303	92	74	85	87	77
		Electric Utilities & Substation		**	**	**	di di	_
Architecture & Construction	Power Line Construction & Maintenance (AAS/Diploma)	Technology	46.0303				**	9
Architecture & Construction	Propane & Natural Gas Technologies (Diploma)		46.9999	25	23	27	19	14
Architecture & Construction	Wind Turbine Technology (AAS)		15.0503	65	57	35	19	24
Business Management & Administration	Accounting/Business Management (AAS)		52.0305	63	70	75	70	46
Business Management & Administration	Accounting/Business Management (AAS)	Small Business Management	52.0305	**	**	**	**	21
Health Science	Advanced Medical Imaging (AAS/Certificate)	Constal Torreson (CT)	51.0920	**	**	**	3	9
Haalib Calamaa	Advanced Madical Invasion (AAC/Contificate)	Computed Tomography (CT) Certificate	51.0920	**	**	**	**	1
Health Science	Advanced Medical Imaging (AAS/Certificate)	Magnetic Resonance Imaging	51.0920					1
Health Science	Advanced Medical Imaging (AAS/Certificate)	(MRI) Certificate	51.0920	**	**	**	**	1
Health Science	Medical Assistant (AAS)	,	51.0801	34	39	36	41	36
Health Science	Medical Laboratory Technology (AAS)		51.1004	28	31	29	18	28
Health Science	Medical Office Professional (AAS)		51.0710	44	44	50	55	49
Health Science	Radiation Therapy (AAS)		51.0907	6	7	5	4	3
Health Science	Radiologic Technology (AAS)		51.0911	26	28	26	28	25
Health Science	Speech-Language Pathology Assistant (AAS)		51.0816	26	24	47	47	33
Hospitality & Tourism	Culinary Arts (AAS/Diploma)		12.0503	48	37	44	29	25
Human Services	Human Services Technician (AAS)		44.0000	**	**	**	24	33
Information Technology	Information Systems Technology (AAS/Diploma)		11.1001	26	28	33	31	25
Information Technology	Office Technology Specialist (AAS/Diploma)		52.0407	37	27	28	14	9
Information Technology	Satellite Communications (AAS)		09.0799	50	43	45	33	19
Information Technology	Telecommunications (AAS)		15.0305	48	49	37	28	33
Manufacturing	Welding & Manufacturing Technology (AAS/Diploma)		15.0614	**	15	33	41	50
Manufacturing	Industrial Controls (Certificate)	* Moved to Corporate Education	13.0399	**	4	2	0	**
Science, Technology, Engineering & Mathematics		•		25	26	20		
(STEM)	Automation Controls/SCADA (AAS)		15.0406	25	26	30	24	28
Science, Technology, Engineering & Mathematics (STEM)	Precision Technology Specialist (AAS)		45.0702	11	20	22	35	36

Power Sports Technology (AAS/Diploma)

Dual Credit Program
Program Prep***

TOTALS

	1051	1091	1224	1257	1272
	46	60	74	50	63
				84	106
47.0606	43	45	50	45	36

^{**}No data available/New course offering or separated

^{***}Program Prep includes dual credit courses outside the reduced-rate program and other students preparing for programs.





Southeast Technical Institute 2011-2015 Enrollment Report by Career Cluster

Clusters	Programs	Program Option	CIP	11-12	12-13	13-14	14-15	15-16
Agriculture, Food & Natural Resources	Horticulture Technology (AAS)		01.0601	86	73	59	20	15
Agriculture, Food & Natural Resources	Landscape Technology (AAS)		01.0605	36			19	12
Agriculture, Food & Natural Resources	Sports Turf Management (AAS)		01.0607	33			23	14
Architecture & Construction	Architectural Engineering Technology (AAS)		15.0101	52	56	47	46	44
Architecture & Construction	Mechanical Engineering Technology (AAS)		15.1301	33	33	32	32	32
Architecture & Construction	Construction Management Technology (AAS)		15.1001	25	39	28	15	20
Architecture & Construction	Electrician (AAS)		46.0302					23
Architecture & Construction	Heating/Ventilation/AC/Refrigeration (AAS)		47.0201					30
Architecture & Construction	Heating/Ventilation/AC/Refrigeration (AAS/Dipl)	Residential Heating & Cooling	47.0201	48	43	41	33	3
Architecture & Construction	Mechanical Systems/Plumbing (Diploma)		46.0503	**	**	2	14	10
Arts, Audio/Video Technology & Communications	Digital Media Production Technology (AAS)		10.0304	49	32	30	29	16
Arts, Audio/Video Technology & Communications	Media Design Technology (AAS)		10.0303	89	59	57	55	56
Business Management & Administration	Accounting (AAS/Diploma)		52.0301	94	126	119	105	107
Business Management & Administration	Business Administration (AAS)		52.0101	499	507	509	392	244
Business Management & Administration	Business Administration (AAS)	Human Resource	52.0101					39
Business Management & Administration	Business Administration (AAS)	Management	52.0101					34
Business Management & Administration	Entrepreneurship (AAS)		52.0703	8			32	31
Business Management & Administration	Financial Services (AAS)		52.0803	31	52	45	33	
Business Management & Administration	Financial Services (AAS)	Banking	52.0803					23
Business Management & Administration	Financial Services (AAS)	Insurance	52.0803					6
Business, Management & Administration	Administrative Assistant (AAS)		52.0401	19			27	18
Business Management & Administration	Administrative Assistant (Diploma)	Office Assistant	52.0408					8
Health Science	Health Care Leadership (AAS)		51.0000	22	40	40	28	22
Health Science	Bio-Medical Equipment Technology (AAS)		15.0401	12	9	16	18	13
Health Science	Cardiovascular	Cardiac Ultrasound (AAS)	51.0901	79	49	33	35	20
Health Science	Cardiovascular	Invasive Cardiovascular (AAS)	51.0901	33	28	13	12	14
Health Science	Cardiovascular	Vascular Ultrasound (AAS)	51.0901	52	36	21	12	9
Health Science	Diagnostic Medical Sonography-Abdominal/OB/GYN (AAS)		51.0910	51	40	36	32	34
Health Science	Electroneuraldiagnostic Technology (AAS)		51.0903	28	15	27	29	24
Health Science	Health Information Services (Diploma)		51.0703	55	58	59	33	11
Health Science	Licensed Practical Nursing (Diploma)		51.3901	154	175	170	174	182
Health Science	Medical Coding (AAS)		51.0713	**	**	29	45	41
Health Science	Nuclear Medicine (AAS)		51.0905	31	13	16	18	14
Health Science	Pharmacy Technician (Diploma)		51.0805	48	22	11	14	18
Health Science	Phlebotomy (Diploma)		51.1009	31	30	28	28	24
Health Science	Registered Nurse (AAS)		51.3801	**	57	38	30	37
Health Science	Surgical Technology (AAS)		51.0909	39	43	40	36	40
Human Services	Early Childhood Specialist (AAS)		19.0708	99	79	91	83	61
Human Services	Early Childhood Suppport (Diploma)		19.0709					5

Information Technology	CIS/Computer Technician (Diploma)		11.9999	35			21	10
Information Technology	CIS/Computer Technician (Diploma)	Software Support Option	11.9999					3
Information Technology	CIS Systems Administrator (AAS)		11.1001	27			22	22
Information Technology	Computer Network Security (AAS)		11.1003	38			27	28
Information Technology	Computer Programming (AAS)		11.0201	55	67	79	76	67
Information Technology	Electronics Technology (AAS/Diploma)		47.0101	68	65	48	34	17
Information Technology	Network Administration (AAS)		11.0901	187	160	147	45	47
Law, Public Safety, Corrections & Security	Law Enforcement (AAS)		43.0107	75	85	84	65	72
Manufacturing	Mechatronics (AAS)		15.0403	27	53	68	60	51
Manufacturing	Welding (Diploma)		48.0508	**	21	34	39	36
Marketing	Marketing (AAS)		52.1401	62	87	88	102	33
Marketing	Marketing (AAS)	Marketing Design Option	52.1401					36
Marketing	Marketing (AAS)	Marketing Sales Option	52.1401					10
Science, Technology, Engineering & Mathematics (STEM)	Civil Engineering Technology (AAS)		15.0201	40	41	36	24	24
Science, Technology, Engineering & Mathematics (STEM)	Land Surveying Science Technology (AAS)		15.1102	10			15	19
Transportation, Distribution & Logistics	Automotive Technician (AAS/Diploma)		47.0604	56	61	62	57	48
Transportation, Distribution & Logistics	Collision Repair & Refinish Technology (AAS/Diploma)		47.0603	45	58	47	36	38
Transportation, Distribution & Logistics	Diesel Technology (AAS/Diploma)		47.0605	59	64	59	56	58
	Dual Credit Program			**	**	**	93	128
	Program Prep***			91	156	142	121	95
**No data available/New course offering or separated	TOTALS			2507	2632	2531	2404	2196

 $^{***} Program \ Prep \ includes \ dual \ credit \ courses \ outside \ the \ reduced-rate \ program \ and \ other \ students \ preparing \ for \ programs.$



800 Mickelson Dr Rapid City SD 57703 1-605-394-4034 http://www.wdt.edu

Western Dakota Technical Institute 2011-2015 Day 10 Enrollment Report by Career Cluster

Clusters	Program	Program Option	CIP	11-12	12-13	13-14	14-15	15-16
Architecture & Construction	Computer Aided Drafting CAD (AAS/Diploma)		15.1301	39	33	42	39	36
Architecture & Construction	HVAC/R Technology/ (AAS)		47.0201					16
Business Management & Administration	Accounting (AAS/Diploma)	Accounting AAS	52.0301	55	52	45	51	37
Business Management & Administration	Business (AAS/Diploma)		52.0301	116	106	128	99	79
Business Management & Administration	Library Technician (Diploma/AAS)		25.0301	2	12	17	16	11
Health Science	Health Information Management (AAS/Diploma)		51.0708	34	26	30	24	24
Health Science	Health Unit Coordinator (Diploma)		51.0703	47	16	2	**	**
Health Science	Medical Assisting AAS		51.0801	38	36	40	40	28
Health Science	Paramedic (AAS)		51.0904	65	56	49	27	36
Health Science	Pharmacy Tech (AAS/Diploma)		51.0805	30	38	52	32	23
Health Science	Phlebotomy/Laboratory Assistant (Diploma/AAS)		51.1099	32	33	32	25	27
Health Science	Practical Nursing (Diploma)		51.3901	53	109	131	98	102
Health Science	Surgical Technology (AAS)		51.0909	23	27	28	21	35
Information Technology	Computer Science	Network Admin & Security AAS/Diploma	11.0901	55	51	56	55	49
Law, Public Safety, Corrections & Security	Criminal Justice (AAS)		43.0104	**	**	**	29	33
Law, Public Safety, Corrections & Security	Fire Science (AAS)		43.0203	54	45	46	27	20
Law, Public Safety, Corrections & Security	Law Enforcement (AAS)		43.0107	43	34	49	45	29
Law, Public Safety, Corrections & Security	Paralegal/Legal Assistant (AAS)		22.0302	27	22	19	4	1
Manufacturing	Precision Machining (AAS/Diploma)		48.0501					13
Manufacturing	Welding and Fabrication (AAS/Diploma)		48.0599	46	55	61	51	76
Science, Technology, Engineering & Mathen	na Electrical Trades (AAS)		46.0302	60	54	54	38	38
Science, Technology, Engineering & Mathen	na Environmental Engineering Technician (AAS)		15.0599	43	42	33	23	27
Transportation, Distribution & Logistics	Transportation Technology (AAS)		47.0699	92	68	75	73	74
Transportation, Distribution & Logistics	Collision Repair (AAS)		47.0603					1
	Dual Credit Program			**	**	**	36	159
	Program Prep***			45	80	87	32	38
	TOTALS			1045	1019	1115	916	1012











South Dakota Technical Institute Placement Report for 2014 Graduates

March 2015

2014 Graduate Placement Report Process:

Each technical institute conducts a survey of graduates 6 months following their graduation. Responses included in this report are self-reports for 2014 technical institute graduates.

2014 Graduate Placement Report Process:

Per SDCL 13-1-63, the Department of Labor and Regulation will assist in determining "the job placement outcomes for those persons completing a degree program or training program at a public postsecondary technical institute."

Overall 2014 Placement Report

							Employed In					Of Those	Of Those
			Survey			Employed in	Field, In			Not in	Placement	Employed, %	Placed In
		Graduates	Response		Employed In	South	South	Continuing	Armed	Labor	Out of Survey	In South	Field, % In
	Graduates	Responding	Rate	Employed	Field	Dakota	Dakota	Education	Forces	Market*	Respondents	Dakota	South Dakota
LATI	659	643	97.57%	487	432	402	358	142	0	6	98.74%	82.55%	82.87%
MTI	473	471	99.58%	401	371	319	288	62	0	5	99.36%	79.55%	77.63%
STI	1,062	905	85.22%	703	646	593	548	172	0	0	96.69%	84.35%	84.83%
WDT	328	312	95.12%	287	238	267	220	19	0	3	99.03%	93.03%	92.44%
TOTAL	2,522	2,331	92.43%	1,878	1,687	1,581	1,414	395	0	14	98.10%	84.19%	83.82%

^{*}Not In Labor Market: Self-reported exclusions such as disabilities, medical conditions, deaths, incarcerations, raising families, caring for families or visa restrictions.

Calculations for Placement Rates in this Report:

Total Placement = (Employed + Continuing Education + US Armed Forces) / (Graduates Responding - Not in Labor Market); NOTE - Placement is calculated out those responding to survey, not all graduates

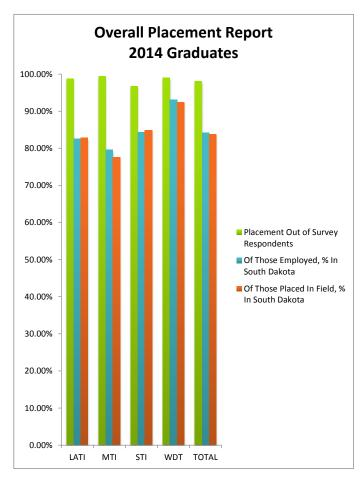
Of Those Employed, % Employed In South Dakota = Employed in South Dakota/Employed

Of Those Placed in Field, % Placed In South Dakota = Employed in Field, In South Dakota/Employed in Field



March 2015













March 2015



March 2015

SOUTH DAKOTA'S TECHNICAL INSTITUTES









Technical Institutes 2013-2014 Placement Report by Career Clusters

Clusters	Graduates	Responding	% Responding	Responding in South Dakota	% In South Dakota	Continuing Education / Military	Total Employable	Total Employed	% Employed	Employed in Field	% Employed in Field	Employed in South Dakota	% Employed in South Dakota	Employed in Field in SD	% Employed in Field in SD	Avg Hourly Salary
Agriculture, Food & Natural Resources	173	171	99%	158	92%	14	157	156	99%	149	96%	143	92%	136	87%	\$15.32
Architecture & Construction	282	274	97%	220	80%	42	230	226	98%	203	90%	173	77%	157	69%	\$16.16
Arts, Audio-Video Technology & Communications	18	14	78%	11	79%	2	12	11	92%	6	55%	9	82%	5	45%	\$12.55
Business, Management & Administration	321	262	82%	229	87%	46	214	204	95%	176	82%	185	91%	160	75%	\$13.52
Education and Training			-						-		-		-		-	
Finance	20	20	100%	17	85%	1	19	18	95%	16	89%	16	89%	14	78%	\$13.89
Health Science	685	637	93%	521	82%	111	516	508	98%	455	90%	413	81%	366	72%	\$15.74
Hospitality & Tourism	21	21	100%	0	0%	0	21	20	95%	20	100%	16	80%	15	75%	\$9.97
Human Services	119	111	93%	100	90%	35	74	74	100%	67	91%	65	88%	60	81%	\$10.37
Information Technology	246	223	91%	193	87%	50	172	169	98%	156	92%	141	83%	129	76%	\$16.97
Law Public Safety & Security	71	65	92%	58	89%	5	60	58	97%	53	91%	53	91%	48	83%	\$15.40
Manufacturing	159	153	96%	137	90%	25	126	126	100%	113	90%	112	89%	100	79%	\$18.51
Marketing Sales and Service	63	53	93%	47	89%	8	44	39	89%	29	74%	34	87%	25	64%	\$13.07
STEM	95	88	93%	72	82%	6	82	81	99%	75	93%	66	81%	61	75%	\$15.47
Transportation Distribution & Logistics	249	239	96%	206	86%	50	189	188	99%	169	90%	155	82%	138	73%	\$15.48
Totals	2522	2331	92%	1969	84%	395	1916	1878	98%	1687	90%	1581	84%	1414	75%	

GRADUATE PLACEMENT RATE FOR SURVEY RESPONDENTS (employed or continuing education) = 98.10%



P. O. Box 730 Watertown, SD 57201 www.lakeareatech.edu

Lake Area Technical Institute 2013-2014 Placement Report by Clusters

		Code	ıates	Number Responding	er in	Continuing Ed / Military	Labor	Total Employable	oyed	oyed Id	oyed	oyed in in SD	Employed	Employed Field	Avg Hourly Salary
Clusters	Programs	CIP C	Graduates	Numb Respo	Number South Dakota	Conti Ed / N	Not in L Market	Total Emple	Total Employed	Employe in Field	Employed in SD	Employed i Field in SD	% Em	% Em in Fie	Avg H Salary
Agriculture, Food & Natural Resources	Agriculture (AAS)*	01.0101	94	94	83	9	0	85	84	82	73	71	99%	96%	\$15.53
Agriculture, Food & Natural Resources	Environmental Tech (AAS/Diploma)	03.0104	10	10	9	5	0	5	5	3	4	2	100%	60%	\$19.74
Architecture & Construction	Building Trades (AAS)	46.0201	15	15	15	2	0	13	13	13	13	13	100%	100%	\$14.27
Business Management & Administration	Entrepreneurship (AAS/Diploma)	52.0703						See Bu	siness	Associa	ate				
Finance	Financial Services (AAS)	52.0803	20	20	17	1	0	19	18	16	16	14	95%	84%	\$13.35
Health Science	Dental Assisting (AAS/Diploma)	51.0601	47	45	40	2	1	42	42	33	37	31	100%	79%	\$14.96
Health Science	Medical Assisting (AAS/Diploma)	51.0801	17	17	14	0	0	17	15	14	12	11	88%	82%	\$12.12
Health Science	Medical Lab Tech (AAS)	51.1004	7	7	5	1	0	6	6	6	4	4	100%	100%	\$15.00
Health Science	Occupational Therapy Asst (AAS)	51.0803	21	21	16	0	1	20	19	16	15	12	95%	80%	\$16.35
Health Science	Physical Therapist Asst (AAS)	51.0806	23	23	15	0	0	23	22	16	14	10	96%	70%	\$18.92
Health Science	Practical Nursing (Diploma)	51.3901	59	56	49	33	0	23	23	23	17	17	100%	100%	\$15.91
Human Services	Cosmetology (Diploma)	12.0401	29	29	24	1	0	28	28	27	24	23	100%	96%	**
Human Services	Human Services Tech (AAS/Diploma)	44.0000	48	47	42	26	2	19	19	15	15	14	100%	79%	\$10.47
Information Technology	Computer Systems (AAS)	11.0701	13	11	9	2	0	9	9	7	7	6	100%	78%	\$18.11
Law, Public Safety, Corrections & Security	Med/Fire Rescue (AAS)	51.0904	11	11	11	0	0	11	11	10	11	10	100%	91%	\$18.76
Manufacturing	Electronics (AAS)	15.0303						S	ee Robo	otics					
Manufacturing	Energy Operations (AAS)	15.0613	3	3	2	0	0	3	3	3	2	2	100%	100%	\$25.63
Manufacturing	Energy Technology (AAS)	15.1001	11	10	7	0	0	10	10	8	7	5	100%	80%	\$24.30
Manufacturing	Precision Machining (AAS/Diploma)	48.0501	11	11	11	2	0	9	9	8	9	8	100%	89%	\$18.59
Manufacturing	Robotics (AAS)	15.0405	10	10	9	0	1	9	9	7	8	6	100%	78%	\$23.07
Manufacturing	Welding Technology (AAS/Diploma)	48.0508	35	35	32	12	0	23	23	22	21	20	100%	96%	\$16.44
Marketing	Business Associate (AAS)	52.1401	31	26	22	3	1	22	22	15	18	12	100%	68%	\$12.98
Mathematics	Engineering/ Drafting Technology (AAS)	15.1301	6	5	3	0	0	5	4	4	2	2	80%	80%	\$17.00
Transportation Distribution & Logistics	Automotive (AAS)	47.0604	32	32	29	10	0	22	22	17	19	14	100%	77%	\$14.84
Transportation Distribution & Logistics	Aviation Maintenance (AAS/Diploma)	47.0608	9	9	3	0	0	9	8	8	2	2	89%	89%	\$18.07
Transportation Distribution & Logistics	Custom Paint & Fabrication Technology	47.0603	29	29	27	16	0	13	13	10	11	9	100%	77%	\$13.93
Transportation Distribution & Logistics	Diesel Technology (AAS)	47.0605	60	59	50	9	0	50	50	49	41	40	100%	98%	\$18.38
Transportation Distribution & Logistics	Heavy Equipment Operator (AAS/Diploma) (New Program)	49.0202	8	8	8	8	0	0	0	0	0	0			



1800 East Spruce Mitchell, South Dakota 57301 1-605-995-3056

Mitchell Technical Institute 2013-2014 Placement Report by Clusters

Mitchell Technical Institute 2013-2014 Placer	ment Report by Clusters														
Clusters	Programs	CIP's	Graduates	Number Responding	Number in SD	Continuing Ed / Military	Not in the Labor Market	Total Employable	Total Employed	Employed in Field	Employed in SD	Employed in Field in SD	% Employed	% Employed in Field	Avg Hourly Salary
Agriculture, Food & Natural Resources	Ag Technology (AAS)	01.0301	30	30	30	0	0	30	30	30	30	30	100%	100%	\$14.65
Agriculture, Food & Natural Resources	Farm Power Technology (AAS)	01.0205	12	12	12	0	0	12	12	12	12	12	100%	100%	\$15.99
Agriculture, Food & Natural Resources	Farm Business Management (Certificate) *	01.0104	2	2	2	0	0	2	2	2	2	2	100%	100%	NA
Architecture & Construction	Architectural Design & Building Construction (AAS)	46.0415	8	8	8	0	0	8	8	8	8	8	100%	100%	\$13.78
Architecture & Construction	Electrical Construction & Maintenance (AAS/Diploma)	46.0302	38	38	35	7	0	31	31	28	28	25	100%	90%	\$15.55
Architecture & Construction	Heating & Cooling Technology (AAS/Diploma)	47.0201	5	5	5	0	0	5	5	4	5	4	100%	80%	\$12.50
Architecture & Construction	Industrial Maintenance Technology (Diploma)	46.0401	6	6	5	0	1	5	5	4	4	3	100%	80%	\$17.28
Architecture & Construction	Power Line Construction & Maintenance (AAS/Diploma)	46.0303	82	82	48	8	1	73	73	70	39	37	100%	96%	\$20.39
Architecture & Construction	Propane & Natural Gas Technologies (Diploma)	46.9999	24	24	22	10	0	14	14	14	12	12	100%	100%	\$18.97
Architecture & Construction	Wind Turbine Technology (AAS)	15.0503	19	18	13	2	0	16	16	12	11	7	100%	75%	\$17.81
Business, Management & Administration	Accounting/Business Management (AAS/Diploma)	52.0305	26	26	26	4	2	20	20	17	20	17	100%	85%	\$12.70
Health Science	Medical Assistant (AAS)	51.0801	15	15	15	4	0	11	9	8	9	8	82%	89%	\$12.31
Health Science	Medical Laboratory Technology (AAS)	51.1004	10	10	9	0	0	10	10	9	9	8	100%	90%	\$13.59
Health Science	Medical Office Professional (AAS)	51.0710	14	14	14	3	0	11	11	10	11	10	100%	91%	\$12.32
Health Science	Radiation Therapy (AAS)	51.0907	5	5	1	0	0	5	5	5	1	1	100%	100%	\$21.73
Health Science	Radiologic Technology (AAS)	51.0911	10	10	9	2	0	8	7	6	7	5	88%	86%	\$19.46
Health Science	Speech-Language Pathology Assistant (AAS)	51.0816	11	11	11	0	0	11	11	10	11	10	100%	91%	\$14.16
Hospitality & Tourism	Culinary Arts (AAS/Diploma)	12.0503	12	12	10	0	0	12	12	12	10	10	100%	100%	\$12.16
Hospitality & Tourism	Dietary Management (Certificate)	51.3103	9	9	6	0	0	9	9	8	6	5	100%	89%	\$15.45
Information Technology	Information Systems Technology (AAS/Diploma)	11.1001	22	22	21	12	0	10	10	7	9	6	100%	70%	\$14.34
Information Technology	Office Technology Specialist (AAS/Diploma)	52.0407	15	15	15	5	1	9	9	9	9	9	100%	100%	\$13.50
Information Technology	Satellite Communications (AAS)	09.0799	19	18	6	1	0	17	17	17	5	5	100%	100%	\$20.18
Information Technology	Telecommunications (AAS)	15.0305	22	22	14	1	0	21	21	20	13	12	100%	95%	\$17.60
Science, Technology, Engineering & Mathematics	Automation Controls/SCADA (AAS)	15.0406	12	12	10	0	0	12	12	12	10	10	100%	100%	\$19.86
Manufacturing	Welding & Manufacturing Technology (AAS/Diploma)	15.0614	15	15	15	1	0	14	14	13	14	13	100%	93%	\$16.63
Science, Technology, Engineering & Mathematics	Precision Technology Specialist (AAS)	45.0702	9	9	8	0	0	9	9	8	8	7	100%	89%	\$16.32



2320 N Career Ave. Sioux Falls, South Dakota 57107 1-605-367-7624

Southeast Technical Institute 2013-2014 Placement Report by Clusters

Clusters	Programs	CIP's	Graduates	Number Responding	Number in SD	Continuing Ed / Military	Not in Labor Market	Total Employable	Total Employed	Employed in Field	Employed in SD	Employed in Field in SD	% Employed	% Employed in Field	Avg Hourly Salary
Agriculture, Food & Natural Resources	Horticulture Technology (AAS)	01.0601	6	6	6	0	0	6	6	5	6	5	100%	83%	\$13.25
Agriculture, Food & Natural Resources	Landscape Technology (Aas)	01.0605	12	10	9	0	0	10	10	8	9	7	100%	80%	\$14.34
Agriculture, Food & Natural Resources	Sports Turf Management Technology (AAS)	01.0607	7	7	7	0	0	7	7	7	7	7	100%	100%	\$12.35
Architecture & Construction	Architectural/Construction Technology (AAS)	15.0101	16	15	13	3	0	12	12	11	11	10	75%	92%	\$14.09
Architecture & Construction	Mechanical Engineering Technology (AAS)	15.0805	9	8	8	2	0	6	5	0	5	4	63.00%	100%	\$17.11
Architecture & Construction	Construction Management Technology (AAS)	15.1001	15	11	10	0	0	11	11	10	10	10	91%	91%	\$19.38
Architecture & Construction	Heating/Ventilation/AC/Refrigeration (AAS/Diploma)	47.0201	33	33	28	8	0	25	23	22	18	18	67%	96%	\$14.71
Architecture & Construction	Mechanical Systems/Plumbing Technology (Diploma)	46.0503	1	1	1	0	0	1	1	1	1	1	100%	100%	\$14.00
Arts, Audio-Video Technology & Communications	Digital Medial Production Technology(AAS)	10.0304	8	5	4	1	0	4	4	0	4	0	0%	0%	
Arts, Audio-Video Technology & Communications	Media Design (Graphic Communications) (AAS)	10.0303	10	9	7	1	0	8	7	6	5	5	67%	86%	\$13.02
Business, Management & Administration	Accounting (AAS/Diploma)	52.0301	35	26	21	7	0	19	17	13	14	12	50%	76%	\$13.13
Business, Management & Administration	Business Administration (AAS)	52.0101	192	147	124	29	0	118	112	99	99	85	67%	88%	\$13.36
Business, Management & Administration	Entrepreneurship (AAS)	52.0703	8	6	6	1	0	5	5	4	5	4	67%	80%	\$13.25
Business, Management & Administration	Financial Services (AAS)	52.0803	12	11	9	2	0	9	7	7	9	9	64%	100%	\$13.00
Business, Management & Administration	Insurance and Financial Services (AAS)	52.1701	3	3	2	0	0	3	3	3	2	2	100%	100%	\$19.54
Business, Management & Administration	Office Assistant (Diploma)	52.0401	7	6	6	3	0	3	3	3	3	3	50%	100%	\$15.00
Health Science	Allied Health (AAS)	51.0000	33	28	23	7	0	21	19	17	14	13	61%	89%	\$13.72
Health Science	Bio-Medical Equipment Technology (AAS)	15.0401	13	8	5	1	0	7	7	6	4	3	75%	86%	\$17.15
Health Science	Cardiac Ultrasound (AAS)	51.0901	10	10	3	1	0	9	9	9	3	3	90%	100%	\$22.67
Health Science	Diagnostic Medical Sonography (AAS)	51.0910	15	15	9	2	0	13	13	13	7	8	87%	100%	\$22.64
Health Science	Electroneurodiagnostic Technology ENDT (AAS)	51.0903	6	5	2	0	0	5	5	5	2	2	100%	100%	\$18.34
Health Science	Health Information Services (Diploma)	51.0703	48	41	38	20	0	21	20	18	17	16	44%	90%	\$11.86
Health Science	Invasive Cardiovascular (AAS)	51.0901	10	9	4	0	0	9	9	9	4	4	100%	100%	\$18.88
Health Science	Licensed Practical Nursing (Diploma)	51.3901	88	81	69	19	0	62	61	61	51	51	75%	100%	\$15.00
Health Science	Medical Coding	51.0713	7	6	6	0	0	6	6	4	6	4	. 070	10070	\$18.70
Health Science	Nuclear Medicine (AAS)	51.0905	4	3	0	1	0	2	2	2	0	0	67%	100%	\$23.96
Health Science	Pharmacy Technician (Diploma)	51.0805	12	7	7	2	0	5	5	5	5	5	71%	100%	\$10.85
Health Science	Phlebotomy (Diploma)	51.1099	24	24	20	2	0	22	22	22	20	20	92%	100%	\$11.72
Health Science	Registered Nurse (AAS)	51.3801	22	20	18	2	0	18	18	18	16	16	90%	100%	\$19.27
Health Science	Surgical Technology (Diploma)	51.0909	24	24	13	0	0	24	23	22	16	15	92%	96%	\$15.35
Health Science	Vascular Ultrasound (AAS)	51.0901	6	6	1	0	0	6	6	6	1	1	100%	100%	\$27.04
Human Services	Early Childhood Specialist (AAS/Diploma)	19.0708	42	35	34	8	0	27	27	25	26	23	71%	93%	\$9.94
Information Technology	CIS Computer Technician (Diploma)	11.9999	45	38	37	14	0	24	23	22	22	21	58%	96%	\$16.99
Information Technology	CIS Systems Administrator (AAS)	11.1001	20	15	14	2	0	13	12	11	12	11	73%	92%	\$16.32
Information Technology	Computer Network Security (AAS)	11.1003	10	9	8	0	0	9	9	9	8	8	100%	100%	\$14.65
Information Technology	Computer Programming (AAS)	11.0201	23	23	21	3	0	20	20	18	18	16	78%	90%	\$15.92
Information Technology	Electronics Technology (AAS/Diploma)	47.0101	19	15	14	8	0	7	7	7	6	6	47%	100%	\$16.05
Information Technology	Network Administration (AAS)	11.0901	23	21	20	1	0	20	19	19	19	19	90%	100%	\$15.90
Law, Public Safety & Security	Law Enforcement (AAS)	43.0107	29	24	19	5	0	19	17	16	14	13	67%	94%	\$13.45
Manufacturing	Mechatronics (AAS)	15.0403	19	18	16	8	0	10	10	10	8	8	56%	100%	\$17.63
Manufacturing	Welding	48.0508	15	12	10	0	0	12	11	10	10	9	83%	91%	\$14.25
Marketing, Sales/Services	Marketing (AAS)	52.1401	32	27	25	5	0	22	17	14	16	13	52%	82%	\$14.78
Science, Technology, Engineering & Mathematics	Civil Engineering Technology (AAS)	15.0201	17	14	10	1	0	13	13	13	9	9	93%	100%	\$16.98
Science, Technology, Engineering & Mathematics Science, Technology, Engineering & Mathematics	Land Surveying Technology (AAS/Diploma)	15.1102	15	13	9	1	0	12	12	12	9	9	92%	100%	\$16.98
Transportation	Automotive Technology (AAS/Diploma)	47.0604	21	18	15	2	0	16	16	15	13	13	83%	94%	\$13.45
Transportation Transportation	Collision Repair & Refinish Technology (AAS/Diploma)	47.0603	17	17	14	0	0	17	17	15	14	13	88%	88%	\$13.43
Transportation Transportation	Diesel Technology (AAS/Diploma)	47.0605	19	15	15	0	0	15	15	14	15	14	93%	93%	\$15.33
Transportation	TOTALS	47.0003	1062	905	760	172	U	733	703		593	548	3070	30 /0	ψ10.00

* Wages not available



800 Mickelson Drive Rapid City, SD 57703 www.wdt.edu

Western Dakota Technical Institute 2013-2014 Pla	acement Report by Clusters														
Clusters	Programs	CIP's	Graduates	Number Responding	Number in SD	Continuing Ed / Military	Not in the Labor Market	Total Employable	Total Employed	Employed in Field	Employed in SD	Employed in Field in SD	% Employed	% Employed in Field	Avg Hourly Salary
Architecture & Construction	Computer-Aided Drafting (AAS)	15.1301	12	11	10	0	0	11	10	7	9	6	91%	64%	\$14.61
Business, Management & Administration	Bookkeeping	52.0301	2	2	2	0	0	2	2	1	2	1	100%	50%	\$10.65
Business, Management & Administration	Accounting (AAS)	52.0301	13	12	12	0	0	12	12	10	10	10	100%	83%	\$12.44
Business, Management & Administration	Business Management & Marketing (AAS)	52.0201	20	20	18	0	0	20	20	17	18	15	100%	85%	\$12.81
Business, Management & Administration	Library Technician (Diploma/AAS)	25.0301	3	3	3	0	0	3	3	2	3	2	100%	67%	\$11.48
Health Science	Health Information Management (AAS/Diploma)	51.0708	10	10	10	0	1	9	9	6	9	6	100%	67%	\$14.31
Health Science	Medical Assistant (AAS)	51.0801	5	5	5	0	0	5	5	3	5	3	100%	60%	\$12.92
Health Science	Health Care Technician	51.0801	8	7	7	1	0	6	6	4	6	4	100%	67%	\$10.77
Health Science	Paramedic (AAS)	51.0904	14	13	13	1	0	12	12	11	12	11	100%	92%	\$13.52
Health Science	Pharmacy Technician (Diploma/AAS)	51.0805	21	20	19	2	0	18	17	13	16	12	94%	72%	\$11.81
Health Science	Phlebotomy / Lab Assistant (Diploma)	51.1099	19	18	17	2	1	15	14	10	14	10	93%	67%	\$11.38
Health Science	Practical Nursing (Diploma)	51.3901	31	30	27	2	0	28	28	25	27	23	100%	89%	\$14.73
Health Science	Surgical Technology (Diploma)	51.0909	16	13	12	1	0	12	12	10	11	9	100%	83%	\$15.68
Information Technology	Computer Science/Programming & Computer Networking & Programming & Application Development	11.0901	15	14	14	1	0	13	13	10	13	10	100%	77%	\$14.86
Law, Public Safety, Corrections & Security	Fire Science	43.0203	17	16	16	0	0	16	16	15	16	15	100%	94%	\$13.21
Law, Public Safety, Corrections & Security	Law Enforcement	43.0107	8	8	7	0	0	8	8	6	7	5	100%	75%	\$14.22
Law, Public Safety, Corrections & Security	Paralegal / Legal Assistant	22.0302	6	6	5	0	0	6	6	6	5	5	100%	100%	\$14.44
Manufacturing	HVAC Technology (Dipl)	47.0201	15	15	14	0	1	14	14	11	14	11	100%	79%	\$14.93
Manufacturing	Welding Manufacturing Technology	48.0599	24	23	20	2	0	21	21	20	18	17	100%	95%	\$14.75
Science, Technology, Engineering & Mathematics	Electrical Trades (AAS)	46.0302	22	22	19	2	0	20	20	18	17	16	100%	90%	\$13.95
Science, Technology, Engineering & Mathematics	Environmental Engineering Technician	15.0599	14	13	13	2	0	11	11	8	11	8	100%	73%	\$15.11
Transportation, Distribution & Logistics	Collision Repair Technology	47.0603	9	8	7	1	0	7	7	5	6	4	100%	71%	\$14.84
Transportation, Distribution & Logistics	Transportation Technology	47.0699	24	23	20	2	0	21	21	20	18	17	100%	95%	\$15.21
		TOTALS	328	312	290	19	3	290	287	238	267	220	99%	83%	



SOUTH DAKOTA'S TECHNICAL INSTITUTES



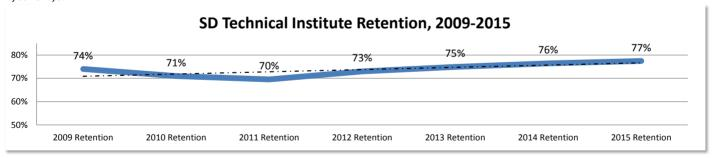


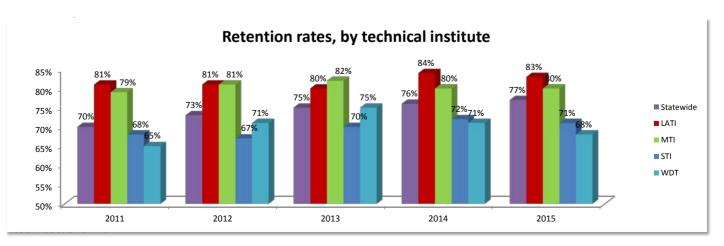


2009-2015 Retention Report, by Career Cluster

Career Clusters	2009 Retention	2010 Retention	2011 Retention	2012 Retention	2013 Retention	2014 Retention	2014 10-Day Enrollment	2015 10-Day Return and/or Graduated#	2015 Retention
Agriculture, Food & Natural Resources	80%	81%	82%	80%	82%	86%	598	533	89%
Architecture & Construction	73%	80%	85%	80%	79%	81%	461	415	90%
Arts, Audio/Video Technology & Communications	66%	62%	62%	64%	58%	69%	84	53	63%
Business Management & Administration	66%	65%	65%	64%	68%	69%	834	566	68%
Education & Training	-	-	-	-	-	-		-	-
Finance	83%	71%	79%	65%	63%	71%	34	28	82%
Health Science	86%	76%	77%	80%	80%	80%	1292	1041	81%
Hospitality & Tourism	67%	61%	63%	71%	81%	64%	53	34	64%
Human Services	74%	76%	80%	78%	76%	80%	227	190	84%
Information Technology	64%	67%	70%	69%	74%	70%	425	295	69%
Law, Public Safety, Corrections & Security	65%	69%	66%	67%	72%	70%	203	152	75%
Manufacturing	79%	82%	72%	83%	72%	74%	381	283	74%
Marketing	68%	64%	65%	68%	63%	69%	222	147	66%
Science, Technology, Engineering & Mathematics (STEM)	76%	77%	75%	76%	80%	82%	159	125	79%
Transportation, Distribution & Logistics	76%	76%	76%	77%	78%	81%	537	445	83%
Program Prep	45%	51%	31%	43%	60%	67%	202	119	59%
TOTALS	74%	71%	70%	73%	75%	76%	5712	4426	77%

Retention Rate is figured using the 10 day count from the previous year as the divisor. The dividend is the number of returning and/or graduated students on day 10 of current year.







1200 Arrow Avenue Watertown, South Dakota 57201 1-605-882-5284

Lake Area Technical Institute 2010-2015 Retention Report (% graduated or retained)

Clusters	Programs	2010 Retention %	2011 Retention %	2012 Retention %	2013 Retention %	2014 Retention %	2014 10-Day Enrollment	2015 10-day Program Retention	.,	2015 10-Day Retained by Institution	2015 10-Day Return and/or Graduated #	2015 Retention %
Agriculture, Food & Natural Resources	Agriculture (AAS)	84%	84%	83%	88%	91%	306	258	84%	6	264	86%
Agriculture, Food & Natural Resources	Environmental Tech (AAS/Diploma)	93%	90%	64%	86%	93%	15	10	67%	0	10	67%
Architecture & Construction	Building Trades (AAS)	88%	89%	89%	89%	91%	28	21	75%	0	21	75%
Architecture & Construction	Heavy Equipment Operator (AAS/Diploma)	**	**	**	**	83%	21	19	90%	1	20	95%
Finance	Entrepreneurship (AAS/Diploma) *See BSA	**	**	17%	44%	78%				BSA		
Finance	Financial Services (AAS)	71%	79%	71%	66%	70%	34	26	76%	2	28	82%
Health Science	Dental Assisting (AAS/Diploma)	83%	84%	84%	73%	83%	57	50	88%	2	52	91%
Health Science	Medical Assisting (AAS/Diploma)	81%	78%	83%	83%	92%	25	17	68%	0	17	68%
Health Science	Medical Lab Tech (AAS)	69%	74%	82%	70%	65%	42	27	64%	3	30	71%
Health Science	Occupational Therapy Assistant (AAS)	91%	95%	83%	91%	88%	42	39	93%	0	39	93%
Health Science	Physical Therapy Assistant (AAS)	91%	88%	88%	96%	96%	55	49	89%	2	51	93%
Health Science	Practical Nursing (Diploma)	84%	83%	84%	82%	79%	96	74	77%	3	77	80%
Human Services	Cosmetology (Diploma)	88%	89%	88%	82%	90%	65	54	83%	1	55	85%
Human Services	Human Services Tech (AAS/Diploma)	61%	69%	76%	70%	76%	79	65	82%	5	70	89%
Information Technology	Computer Systems (AAS)	64%	68%	69%	64%	65%	39	18	46%	3	21	54%
Law Public Safety & Security	Law Enforcement (AAS) *NEW PROGRAM		**	**	**	**	23	16	70%	0	16	70%
Law Public Safety & Security	Med Fire Rescue (AAS)	62%	58%	67%	84%	68%	24	15	63%	4	19	79%
Manufacturing	Electronics (AAS)	75%	80%	92%	64%	77%	12	7	58%	1	8	67%
Manufacturing	Energy Operations (AAS)	82%	69%	75%	80%	80%	11	8	73%	2	10	91%
Manufacturing	Energy Tech (AAS)	96%	91%	82%	80%	90%	26	25	96%	0	25	96%
Manufacturing	Precision Machining (AAS/Diploma)	83%	91%	96%	83%	97%	38	32	84%	0	32	84%
Manufacturing	High Performance Engine Machining (AAS/Diploma)	**	**	**	**	100%	16	10	63%	1	11	69%
Manufacturing	Robotics (AAS)	88%	79%	71%	79%	81%	32	24	75%	0	24	75%
Manufacturing	Welding Technology (AAS/Diploma)	77%	79%	91%	85%	82%	45	42	93%	0	42	93%
Marketing	Business Associate/Entrepreneurship (AAS)*	64%	71%	73%	65%	69%	120	82	68%	5	87	73%
Transportation Distribution & Logistics	Automotive (AAS)	87%	85%	84%	89%	100%	68	56	82%	3	59	87%
Transportation Distribution & Logistics	Aviation Maintenance (AAS/Diploma)	95%	83%	89%	80%	82%	28	22	79%	2	24	86%
Transportation Distribution & Logistics	Custom Paint & Fabrication Technology (AAS)	**	**	83%	88%	86%	36	33	92%	0	33	92%
Transportation Distribution & Logistics	Diesel Tech (AAS)	90%	95%	91%	91%	91%	137	134	98%	0	134	98%
	Program Prep***	60%	63%	63%	65%	81%	81	2	2%	51	53	65%
	TOTALS (%)	81%	81%	81%	80%	84%	1601	1235	77%	97	1332	83%

^{**} Combined ENT & BSA
** New program no data available
*** Program Prep includes students preparing for programs



1800 E Spruce Mitchell, South Dakota 57301 1-605-995-3056

	Programs	CIPs	2010 Retention %	2011 Retention %	2012 Retention %	2013 Retention %	2014 Retention %	2014 10-Day Enrollment	2015 10-Day Program Retention #	2015 Program Retention %	2015 10-Day Retained by Institution	2015 10-Day Return and/or Graduated #	2015 Retention %
Agriculture, Food & Natural Resources	Agriculture Technology (AAS/Diploma)	01.0301	83%	75%	79%	84%	82%	86	75	87%	0	75	87%
Agriculture, Food & Natural Resources	Farm Business Management (Certificate)	01.0104	98%	93%	88%	86%	83%	144	103	72%	0	103	72%
Agriculture, Food & Natural Resources	Farm Power Technology (AAS)	01.0205	**	**	**	92%	90%	44	37	84%	0	37	84%
Architecture & Construction	Architectural Design & Building Construction (AAS/Diploma)	46.0415	71%	79%	73%	76%	68%	33	27	82%	0	27	82%
Architecture & Construction	Electrical Construction & Maintenance (AAS/Diploma)	46.0302	83%	84%	90%	88%	90%	86	68	79%	1	69	80%
Architecture & Construction	Heating & Cooling Technologies (AAS/Diploma)	47.0201	80%	83%	77%	74%	74%	26	15	58%	0	15	58%
Architecture & Construction	Industrial Maintenance Technology (Diploma)	46.0401		**	57%	67%	75%	8	6	75%	0	6	75%
Architecture & Construction	Power Line Construction & Maintenance (Diploma)	46.0303	92%	93%	88%	90%	94%	87	84	97%	0	84	97%
Architecture & Construction	Propane & Natural Gas Technologies (Diploma)	46.9999	93%	83%	76%	78%	93%	19	18	95%	0	18	95%
Architecture & Construction	Wind Turbine Technology (AAS/Diploma)	15.0503	82%	78%	82%	88%	74%	19	15	79%	0	15	79%
Business Management & Administration	Accounting/Business Management (AAS)	52.0305	77%	71%	67%	76%	57%	70	49	70%	1	50	71%
Health Science	Advanced Medical Imaging (AAS/Diploma)	51.0920	**	**	**	**	**	3	2	67%	0	2	67%
Health Science	Medical Assistant (AAS)	51.0801	86%	76%	94%	90%	94%	41	29	71%	4	33	80%
Health Science	Medical Laboratory Technology (AAS)	51.1004	72%	79%	86%	87%	69%	18	12	67%	2	14	78%
Health Science	Medical Office Professional (AAS)	51.0710	91%	72%	77%	82%	78%	55	41	75%	1	42	76%
Health Science	Radiation Therapy (AAS)	51.0907	100%	100%	100%	100%	100%	4	4	100%	0	4	100%
Health Science	Radiologic Technology (AAS)	51.0911	88%	88%	96%	86%	88%	28	23	82%	0	23	82%
Health Science	Speech-Language Pathology Assistant (AAS)	51.0816	**	63%	69%	71%	81%	47	37	79%	2	39	83%
Hospitality & Tourism	Culinary Arts (AAS/Diploma)	12.0503	61%	63%	71%	70%	70%	29	20	69%	0	20	69%
Hospitality & Tourism	Human Services Technician (AAS)	44.0000	**	**	**	**	**	24	14	58%	0	14	58%
Information Technology	Information Systems Technology (AAS/Diploma)	11.1001	80%	78%	73%	79%	80%	31	24	77%	2	26	84%
Information Technology	Office Technology Specialist (AAS/Diploma)	52.0407	72%	72%	54%	67%	65%	14	10	71%	0	10	71%
Information Technology	Satellite Communications (AAS)	09.0799	82%	73%	80%	84%	84%	33	24	73%	0	24	73%
Information Technology	Telecommunications (AAS)	15.0305	82%	84%	88%	90%	92%	28	24	86%	1	25	89%
Manufacturing	Welding & Manufacturing Technology (AAS)	15.0614	**	**	**	60%	70%	41	24	59%	2	26	63%
Manufacturing	Industrial Controls (Certificate)	15.0399	**	**	**	33%	0%	0					
Science, Technology, Engineering &	Automation Controls/SCADA (AAS)	15.0303	81%	72%	100%	73%	90%	24	19	79%	3	22	92%
Science, Technology, Engineering &	Precision Technology Specialist (AAS)	45.0702	**	**	73%	75%	91%	35	30	86%	2	32	91%
	Power Sports Technology (AAS/Diploma)	47.0606	86%	80%	93%	84%	84%	45	38	84%	0	38	84%
	Program Prep***		38%	45%	33%	38%	50%	0	0		0	0	
	TOTALS (%)		80%	79%	81%	80%	80%	1122	872	78%	21	893	80%

^{**} New program no data available

^{***}Program Prep includes students preparing for programs



2320 N Career Ave Sioux Falls, South Dakota 57108 1-605-367-7624

Southeast Technical Institute 2010-15 Retention Report (% graduated or retained) 2015 10-Day Program Retention % 5 10-Day Return or Graduated # 2015 Program Retention # 2015 10-Day ained by Institu Retention 6 2014 10-Day Enrollment Retention Retention 2013 Retention 2014 Retention Clusters Programs 2015 10 and/or 2010 2011 2012 2015 Agriculture, Food & Natural Resources Horticulture Technology (AAS) 50% 73% 73% 60% 72% 20 14 70 00% 15 75.00% Agriculture, Food & Natural Resources Landscape Technology (AAS) 58% 58% 19 13 68 42% 13 68.42% Agriculture, Food & Natural Resources Sports Turf Management (AAS) 60% 60% 23 15 65.22% 16 69.57% Architecture & Construction Architectural/Construction Technology (AAS 69% 73% 67% 61% 74% 46 28 60.87% 32 69.57% Architecture & Construction Mechanical Engineering Technology (AAS) 69% 75% 91% 76% 72% 32 21 65.63% 23 71.88% 15 10 66.67% 10 Architecture & Construction Construction Management Technology (AAS 71% 57% 68% 72% 75% 66.67% Heating/Ventilation/AC/Refrigeration (AAS/D 77% Architecture & Construction 82% 65% 77% 61% 33 26 78.79% 27 81.82% Architecture & Construction Mechanical Systems & Plumbing 14 10 71.43% 50% 78.57% 63% 61% 59% 29 10 34.48% 13 Digital Media Production Technology (AAS) 70% 44.83% Arts, Audio-Video Technology & Communications 73% 55 39 70.91% 40 Arts, Audio-Video Technology & Communications 59% 66% 58% 67% 72.73% Media Designs Technology (AAS) 62% Business, Management & Administration Accounting (AAS/Diploma) 68% 71% 76% 64 60.95% 70% 67% 105 73 69.52% Business, Management & Administration 269 68.62% 274 Business Administration (AAS) 61% 63% 61% 66% 70% 392 69.90% Business, Management & Administration Entrepreneurship 32 17 53.13% 17 53.13% Business, Management & Administration Financial Services (AAS) 74% 62% 61% 71% 67% 42 22 52.38% 23 54.76% Adminstrative Assistant 44% 18 19 Business, Management & Administration 44% 27 66.67% 70.37% Allied Health (AAS) 75% 65% 28 10 35.71% 16 57.14% 55% Health Science Bio-Medical Equipment Technology (AAS) 88% 84% 67% 89% 69% 18 16 88.89% 16 88.89% Health Science Cardiac Ultrasound (AAS) 80% 84% 78% 65% 94% 35 24 68.57% 28 80.00% Health Science Diagnostic Medical Sonography-Abdominal/ 79% 90% 86% 88% 89% 32 28 87.50% 28 87.50% Health Science Electroneuraldiagnostic Technology (AAS) 68% 96% 68% 80% 78% 29 18 62.07% 20 68.97% Health Science Health Information Services (Diploma) 46% 82% 84% 84% 85% 33 21 63.64% 25 75 76% Health Science Invasive Cardiovascular (AAS) 77% 77% 73% 75% 100% 12 11 91.67% 12 100.00% Health Science Licensed Practical Nursing (Diploma) 85% 82% 71% 78% 81% 174 138 79.31% 6 144 82.76% Medical Coding Health Science 83% 45 39 86.67% 41 91.11% Health Science Nuclear Medicine (AAS) 75% 76% 61% 77% 69% 18 13 72.22% 15 83.33% Health Science Pharmacy Technician (Diploma) 81% 77% 46% 68% 100% 14 9 64.29% 10 71.43% 18 64.29% 19 Health Science Phlebotomy (Diploma) 82% 67% 64% 70% 64% 28 67.86% Health Science Registered Nurse (AAS) 84% 76% 30 23 76.67% 23 76.67% 71% 71% 87% 36 27 75.00% Health Science Surgical Technology (Diploma) 72% 90% 22 61.11% Vascular Ultrasound (AAS) 81% 85% 81% 12 12 Health Science 79% 81% 9 75.00% 100.00% Human Services Early Childhood Specialist (AAS/Diploma) 63% 81% 73% 77% 77% 83 60 72.29% 65 78.31% CIS/Computer Technician (Diploma) 44% 44% 11 52.38% 12 Information Technology 21 57.14% CIS Systems Administrator (AAS) 16 72.73% 17 Information Technology 70% 70% 22 77.27% Computer Network Security (AAS) 27 16 59.26% 17 62.96% Information Technology 60% 60% Information Technology Computer Programming (AAS/Diploma) 64% 59% 62% 55% 62% 76 42 55.26% 48 63.16% Electronics Technology (AAS/Diploma) 74% 74% 34 25 73.53% Information Technology 71% 77% 77% 26 76.47% Information Technology 67% 73% 64% 74% 64% 45 34 75.56% 35 77.78% Network Administrator (AAS) Law, Public Safety & Security Law Enforcement (AAS) 70% 51% 73% 65 47 72.31% 50 68% 66% 76.92% Mechatronics (AAS) 44 73.33% 45 75.00% Manufacturing 50% 57% 74% 70% 75% 60 Manufacturing Welding (Diploma) 48% 47% 30 16 41.03% 0 16 41.03% Marketing Sales and Services Marketing (AAS) 64% 58% 60% 61% 69% 102 60 58.82% 60 58 82% Science, Technology, Engineering & Mathematics Civil Engineering Technology (AAS) 72% 88% 65% 78% 92% 39 33 84.62% 33 84.62% Transportation, Distribution, & Logistics Automotive Technology (AAS/Diploma) 68% 71% 68% 69% 79% 57 39 68,42% 41 71 93% Transportation, Distribution, & Logistics Collision Repair & Refinish Technology (AA 70% 63% 73% 74% 70% 36 26 72.22% 27 75.00% Transportation, Distribution, & Logistics Diesel Technology (AAS/Diploma) 60% 75% 71% 75% 69% 56 44 78.57% 44 78.57% 44% 121 60 49.59% Program Prep 53% 49% 46% 55% 66 54.55% 1548 66.98% TOTALS (%) 66% 68% 67% 69% 2311 96 1644 71.14% L2L ENROLLMENT DUAL CREDIT ENROLLMENT

^{**} New program no data available



800 Mickelson Dr. Rapid City, South Dakota 57703 1-605-394-4034

Western Dakota Tech													
Western Dakota Tech 2010-2015 Retention Repor	t (% graduated or retained)				_		-						
CLUSTER	PROGRAMS	CIP	2010 Retention %	2011 Retention %	2012 Retention %	2013 Retention %	2014 Retention %	2014 10-Day Enrollment	2015 10-Day Program Area Retention #	2015 Program Retention %	2015 10-Day Institution Retention #	2015 10-Day Return and/or Graduated #	2015 Retention %
Architecture & Construction	Computer Aided Drafting (AAS/Diploma)	15.1301	75%	80%	82%	70%	74%	39	24	62%	1	25	64%
Architecture & Construction	HVAC/R Technology (AAS/Diploma)	47.0201	**	**	**	**	85%	20	10	50%	2	12	60%
Business Management & Administration	Accounting (AAS/Diploma)	52.0301	79%	78%	71%	87%	84%	51	32	63%	3	35	69%
Business Management & Administration	Business (AAS/Diploma)	52.0201	66%	58%	65%	65%	60%	99	59	60%	4	63	64%
Business Management & Administration	Library Technician (AAS/Diploma)	25.0301	**	**	100%	92%	76%	16	11	69%	1	12	75%
Health Science	Health Unit Coordinator (Diploma)	51.0703	53%	37%	89%	56%	100%	**	**	**	**	**	**
Health Science	Health Information Management (AAS/Diploma) New name	51.0708	58%	74%	74%	88%	90%	24	18	75%	0	18	75%
Health Science	Medical Assistant (AAS/Diploma)	51.0801	**	74%	95%	81%	78%	40	33	83%	9	42	105%
Health Science	Paramedic (AAS)	51.0904	53%	63%	77%	63%	73%	27	14	52%	4	18	67%
Health Science	Pharmacy Technician (AAS/Diploma)	51.0805	61%	54%	69%	76%	77%	31	22	71%	1	23	74%
Health Science	Phlebotomy/Laboratory Assistant (Diploma)	51.1099	77%	55%	100%	82%	69%	25	18	72%	0	18	72%
Health Science	Practical Nursing (Diploma) New CIP was 51.1613	51.3901	76%	75%	87%	93%	71%	67	41	61%	4	45	67%
Health Science	Surgical Technology (Diploma)	51.0909	56%	81%	108%	89%	71%	21	16	76%	2	18	86%
Health Science	Disabilities	na	**	**	**	**	**	**	**	**	**	**	**
Information Technology	Computer Science (AAS/Diploma)	11.0901	64%	70%	70%	82%	70%	55	31	56%	3	34	62%
Information Technology	Programming/Application Development (AAS/Diploma)	11.0299	57%	62%	63%	100%	**	**	**	**	**	**	**
Law, Public Safety, Corrections & Security	Criminal Justice (AAS)	43.0104	**	**	**	**	**	29	16	55%	0	16	55%
Law, Public Safety, Corrections & Security	Fire Science (AAS)	43.0203	70%	83%	62%	67%	67%	27	16	59%	0	16	59%
Law, Public Safety, Corrections & Security	Law Enforcement (AAS)	43.0107	63%	81%	75%	76%	69%	45	32	71%	0	32	71%
Law, Public Safety, Corrections & Security	Paralegal/Legal Assistant (AAS)	22.0302	76%	68%	65%	91%	68%	4	3	75%	0	3	75%
Manufacturing	Precision Machining Technology	48.0501	**	**	**	**	**	10	7	70%	1	8	80%
Manufacturing	Welding Manufacturing (AAS/Diploma)	48.0599	70%	58%	83%	71%	64%	51	32	63%	4	36	71%
Science, Technology, Engineering & Mathematics	Electrical Trades (AAS) was CIP 47.0199***	46.0302	74%	69%	74%	87%	78%	38	26	68%	1	27	71%
Science, Technology, Engineering & Mathematics	Environmental Engineering Technician (AAS)	15.0599	82%	77%	74%	81%	67%	23	10	43%	1	11	48%
Transportation, Distribution & Logistics	Collision Repair (AAS/Diploma)	47.0603	48%	62%	59%	55%	63%	1	0	0%	0	0	0%
Transportation, Distribution & Logistics	Hot Rod Technology (AAS)	47.9999	100%	40%	**	**	**	**	**	**	**	**	**
Transportation, Distribution & Logistics	Transportation Technology (AAS)	47.0699	70%	61%	57%	60%	64%	73	43	59%	2	45	62%
	Program Prep		42%	31%	9%	**	**	**	**	**	**	**	**
	TOTALS (%)		65%	66%	71%	77%	71%	816	514	63%	43	557	68%
	Dual Enrollment (Fall 2015)	159											
	Non-Degree Seeking (Fall 2015)	38											

^{**}No data available
***Program name change approved 2010-2011 through BOE